

PERTH & KINROSS COUNCIL

Community Safety Committee

Report by Chief Superintendent Paul Anderson (Quarter ending 30th September 2016)



Contents

Background to this Report	page 3			
Local Policing Priority Updates:				
Serious and Organised Crime	pages 4-5			
Public Protection and Safety	pages 5-8			
Road Safety	pages 8-10			
Antisocial Behaviour	pages 10-12			
Major Events and Planning	pages 12-13			
T in the Park Figures	pages 13-14			
Theft, Housebreaking and Scams	pages 14-16			
Community Engagement	pages 16-17			
Multi Member Ward Breakdown	page 18			

BACKGROUND TO THIS REPORT

As from April 2013, the Police and Fire Reform (Scotland) Act 2012 has required Police Scotland to produce and publish a Local Policing Plan (LPP) for each local authority area. The LPP clearly sets out the policing priorities for Perth and Kinross.

Performance in relation to the identified policing priorities is monitored and reviewed internally on a weekly basis. Quarterly reports are produced to allow scrutiny by Perth and Kinross Council Community Safety Committee. This report covers the period from 1st April 2016 to 30th September 2016.

Data provided in this report is for information purposes to allow Board Members to conduct their scrutiny responsibilities.

This report will make reference to crime groupings. Groups 1-4 refer to an amalgamation of four crime groups. They are Group 1, consisting of violent crime; Group 2 covering sexual offences; Group 3 covers a wide range of crimes of dishonesty; and Group 4 includes vandalism, fireraising and malicious mischief.

Serious and Organised Crime

Tackling Serious and Organised Crime Groups (SOCGs) in Perth and Kinross remains a key priority.

Within this quarter we have continued to focus our activity on drug possession, supply, production and cultivation as well as continuing our partnership working with HMP Perth to tackle illegal activity within the Prison Estate.

Officers from Perth Community Investigation Unit executed 19 search warrants across Perth and Kinross which led to a total of 20 reports to the Procurator Fiscal in relation to drugs offences.

On 1st July 2016, officers from the Perth Community Investigation Unit executed a drugs search warrant at an address in Perth following information received by the community that a male within an address was possibly dealing controlled drugs to Secondary School pupils. This led to the recovery of herbal cannabis and a male is waiting trial for this incident.

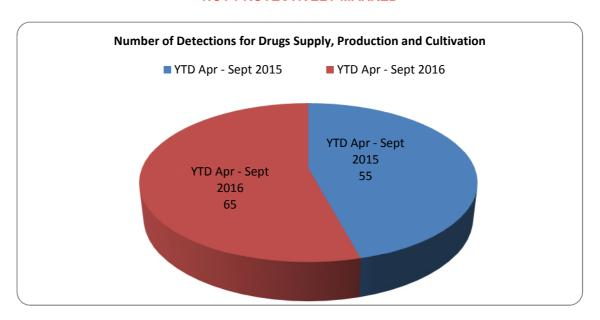
On 19th August following information received by the community officers attended at Broxden Services and traced two males. These males were searched and both males were arrested in relation to the supply of controlled drugs. Both individuals are waiting trial for this case.

We continue to use Operation Frankie deployments as an intelligence led tool to tackle drugs supply/use within Perth licensed premises and on Friday 26th August an operation led by Perth Community Investigation Unit provide a high visibility stop/search operation outside Perth licensed premises. No drugs offences were detected on the evening.

Also within the last quarter Police Scotland continues to develop the relationship with HMP Perth and the Prison Liaison Officer who splits his time between HMP Perth and working with the Community Investigation Unit (CIU). This has also led to proactive work taking place within the Prison and recovery of controlled drugs. For the period under review there have been six individuals who have been reported to the Procurator Fiscal for incidents whereby people have attempted to pass drugs into the Prison. One such occasion occurred on the 3rd August 2016 where one male was traced at HMP Perth with a large quantity of controlled drugs.

Community Safety Inspector, Kevin Chase has attended at monthly tactical meetings at HMP Perth that has led to the sharing of information between the respective partners and joint working around emerging threats. This has led to planned operations and days of action being identified for the forthcoming period on the Prison estate.

Serious and Organised Crime									
		5 year average	Apr 2015- Sept 2015	Apr 2016- Sept 2016	% Change from last year				
22	Number of detections for drugs supply, production, cultivation.	50.6	55	65	18.2%				



Public Protection and Safety

Keeping People Safe is a key priority for the Police Service of Scotland.

Reducing violence is a key priority for Police Scotland and as a result we continue to deploy our officers into key locations to prevent, deter and detect violent crimes.

Centre Safe deployments within Perth city's centre have continued to focus on the night time economy. Officers are deployed with the latest up to date intelligence and carry out licensing checks and proactive patrols within the town centre. Engagement meetings are also held with licensees within Perth to identify and target any issues and to aim for continuous improvement in making a night out in Perth as safe as it possibly can be as well as prioritizing our contribution to the Purple Flag award.

We work closely with our partners who include street pastors and community wardens to provide support and assist vulnerable people within our community.

Our Operational Support Unit has assisted on a number of occasions in supporting our Centre Safe Deployments and assisting with additional patrols and a visible reassurance particularly around the night time economy and in tackling related anti-social behaviour.

For the second Quarter there have been 22 serious assaults across Perth and Kinross. Of the 22 serious assaults, there have been 6 that have occurred within HMP Perth with 4 individuals being reported for the offences. Serious assaults overall are down compared to the same reporting period last year.

Following the disturbance at HMP Perth in 3rd May 2016 two males have now pled guilty at Court for offences and have received an additional 4 years custodial sentence.

On 7th August an incident took place at an address in Perth which led to the investigation of an attempted murder. As a result of the investigation one male is now waiting to appear at Court for this date.

On the 26th August an abduction and assault took place in Blairgowrie, this led to resources being deployed quickly to investigate and trace the suspect for this crime. As a result one male has been arrested for these offences and is waiting trial for these crimes.

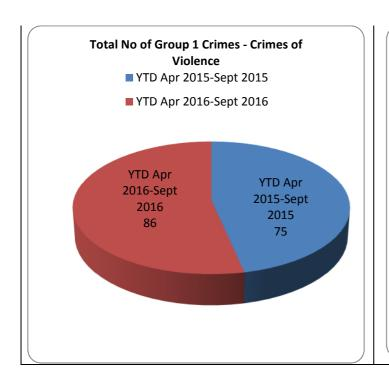
Our partnership approach for tackling the causes of missing persons continues and follow up interviews with the individual is tasked to a variety of partners to ensure that the individual's needs are met and signposted for further intervention.

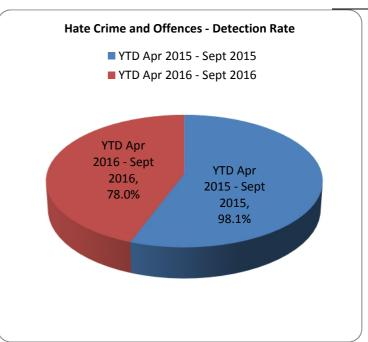
Community Tasking remains paramount within our problem solving approach to tackle issues within the community. This includes the sharing of information within the Community Safety HUB for vulnerable people and those involved in anti social behaviour.

	Public Protection and Safety									
		5 year average	Apr 2015– Sept 2015	Apr 2016- Sept 2016	% change from last year					
1	Total Number Group 1: Crimes of Violence	69.2	75	86	14.7%					
2	Murder	1.0	1	1	0.0%					
3	Attempted Murder	6.0	1	1	0.0%					
4	Culpable Homicide (common law)	-	0	0	-					
5	Culpable Homicide (other)	-	0	0	-					
6	Serious Assault detection rate	89.9%	90.9%	85.1%	-5.8%					
7	Serious Assault	29.6	55	47	-14.5%					
8	Robbery detection rate	87.3%	90.0%	60.0%	-30.0%					
9	Robbery	14.2	10	10	0.0%					
10	Petty (Common) Assault detection rate	83.1%	84.0%	78.5%	-5.5%					
11	Petty (common) Assault	657.6	632	494	-21.8%					
13	Number of Domestic Abuse incidents reported to the Police	-	653	655	0.3%					
14	Total crimes and offences in Domestic Abuse incidents	-	473	355	-24.9%					
15	Percentage of Domestic incidents that result in a crime being recorded	-	52.7%	42.1%	-10.6%					
16	Total crimes and offences in Domestic Abuse incidents detection rate	-	84.8%	78.3%	-6.5%					
17	Total detections for Domestic Bail offences	-	36	23	-36.1%					
18	95% of initial Domestic Abuse Bail Checks are conducted within 24hrs	-	-	37.8%	-					
19	Hate crime and offences detection rate	-	98.1%	78.0%	-20.1%					
33	Number of Group 2: Crimes of Indecency	102.8	148	159	6.8%					
34	Group 2 crimes detection rate	77.2%	83.1%	70.9%	-12.2%					
35	Rape detection rate	75.2%	89.7%	57.6%	-32.1%					

		April 2016 – Sept 2016	April 2016 – Sept 2016 (Positive)	
20	Number of Stop and Searches conducted (total)	576	329	
21	Number of Statutory Stop and Searches conducted	570	328	
22	Number of Consensual Stop and Searches conducted	6	1	
23	Number of Consensual Stop and Searches refused	0	-	
24	Number of seizures made	23	-	

An enhanced version of the National Stop and Search Database commenced on 1 June 2015. The enhanced database brought significant changes in the process of data cacture and the methodology for recording data items. No previous year to date figures are provided as it has been recognised this data is not 100% accurate, therefore comparisons will provide misleading results or invalid conclusions. Management information and date in respect of stop and search can be found on the Police Scotland website via http://www.scotland.police.uk/about-us/police-scotland/stop-and-search-data-publication





Road Safety

The strategic priority for road safety is keeping people safe on the roads of Perth and Kinross.

Tragically there have been three fatalities over the reporting period. On 1st September a driver was killed on the A90 at Inchture. On the 4th September a motorcyclist was killed on the A93 ay Stormontfield. On the 15th September a van driver was killed on the A9 at Blair Atholl.

Due to a number of complaints from the public regarding particularly noisy/speeding vehicles over August/September in the Blairgowrie area a local officer has conducted an operation with specialist support from Road Policing Unit. Action has been undertaken with regards to a

number of offenders for vehicle and construction/use offences. Nine offenders have been issued with vehicle rectification notices and the operation continues to ensure we respond to local concerns.

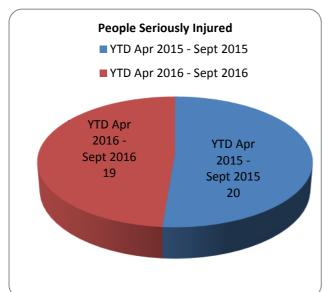
On Monday 5th September Operation Scandium took place in Perth with assistance from partners including SEPA and VOSA. As a result of the operation 54 vehicles were stopped and 8 immediate prohibitions were submitted by VOSA. This was a highly successful operation that led to dangerous vehicles being taken off our roads.

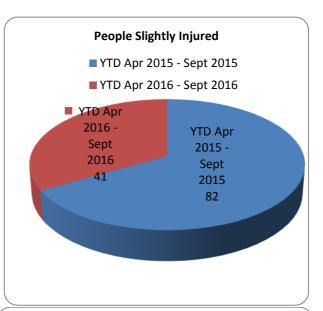
On 15th September 2016 a Local Day of Action was undertaken within Perth. This is an initiative where police officers who are not normally deployed in public facing roles are tasked with dealing with current priority issues within the community. This particular day of action was aimed at tackling speeding concerns in areas consistently identified to us by the public. Local officers supported by Road Policing colleagues undertook speeding operations in the Oakbank area, including Viewlands Road where eight drivers were warned for exceeding the speed limit.

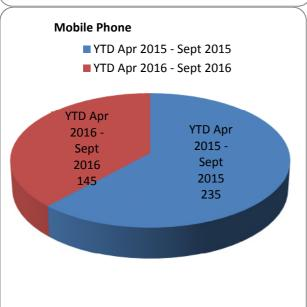
Community Officers continue to be tasked to provide local deterrence around speeding particularly in vulnerable areas such as around primary schools and they have issued a number conditional offers and warnings to drivers.

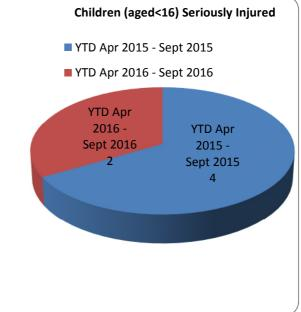
Meetings have taken place between Perth and Kinross Council and Divisional Roads Policing Unit to review the strategic work being carried out across the county to ensure safety on our roads. This work will be developed over the forthcoming year.

	Road Traffic Statistics											
		5 year Average	Apr 2015– Sept 2015	Apr 2016- Sept 2016	% Change from last year							
N/A	People Killed	-	3	7	133.3%							
N/A	People Seriously Injured	-	20	19	-5.0%							
N/A	People Slightly Injured	-	82	41	-50.0%							
N/A	Children (aged<16) Killed	-	0	0	-							
N/A	Children (aged<16) Seriously Injured	-	4	2	-50.0%							
36	Dangerous driving	37.6	60	31	-48.3%							
37	Speeding	1084	1069	742	-30.6%							
38	Disqualified driving	14.0	25	35	40.0%							
39	Driving Licence	94.2	126	133	5.6%							
40	Insurance	199.2	305	303	-0.7%							
41	Seat Belts	105.8	67	40	-40.3%							
42	Mobile Phone	197.2	235	145	-38.3%							









Antisocial Behaviour

Anti social behaviour and its impact on communities remains a priority for Police Scotland. Working closely with our council and housing partners at the hub we continue to make early interventions where householders are identified as being involved in anti-social behaviour and have a range of measures in place to stop it and improve the quality of life for those previously affected. This has been evidenced with support being provided to Social Work with regards to the application and successful granting of a banning order for an individual who appeared to be targeting a particularly vulnerable resident.

Community Safety Hub have identified two addresses that were causing concern in terms of anti social behaviour and as a result one high risk offender has been remanded for a mental health assessment to keep his elderly relatives safe. Secondly, information shared in relation to another address has led to an investigation being undertaken by Social Work Department.

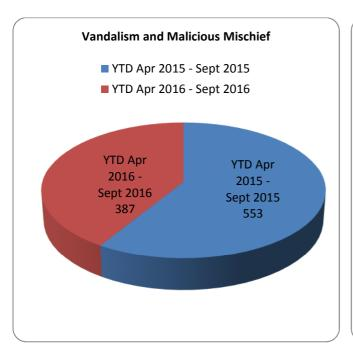
Feedback received from partners in relation to anti social behaviour and risk taking behaviour by young people at South Inch and Moncrieffe Island. This has led to additional patrols by both the Community Team and also support from our Divisional Violence Reduction Unit.

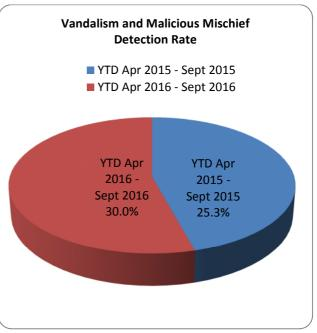
Following concerns received from elected members and residents Inspector Kevin Chase chaired a Perth City Centre Beggars. Present at the meeting were elected representative, Churches Action For the Homeless, City Centre Manager, Drugs and Alcohol Team, Housing Services and the Centre For Inclusive Living. Whilst begging is not a crime actions have been identified focussing on education and preventative work.

Operation Ironworks is a dedicated national operation targeting anti social behaviour across lochs within the National Park. The operation has now concluded at the end of the summer season. For the period under review there has been no significant anti social behaviour to report for Perth and Kinross.

Local residents are encouraged to report any incidents at the time to Police Scotland via 101 or if in an emergency 999. Correspondence can also be sent to taysidekinross-shirecpt@scotland.pnn.police.uk. Perth and Kinross Council Safer Communities Team can also be contacted on 01738 476173.

	Antisocial Behaviour										
		5 year average	Apr 2015 – Sept 2015	Apr 2016 – Sept 2016	% Change from last year						
12	Number of complaints regarding disorder	-	2049	2614	27.6%						
30	Vandalism & Malicious Mischief detection rate	34.0%	25.3%	30.0%	4.7%						
31	Vandalism & Malicious Mischief	464.8	553	387	-30.0%						
32	Number of detections for Consuming Alcohol in a designated place (where appropriate byelaws exist)	-	16	7	-56.3%						





Major Events and Planning

For the period under review we held two major events that had a significant impact on police resources across Scotland.

T in The Park took place between the 7th and 11th July. This event attracted over 100,000 visitors to the venue over the 3 days and 500 police officers being dedicated to this event on a daily basis.

Rewind Festival took place between the 21st and 23rd July at Scone Palace. 20 police officers were dedicated to the policing of the event that attracted 30,000 visitors. Whilst crime was minimal this is in no small part due to the relationship built between Security Staff and Police Scotland. Seven people were reported for offences during the Rewind Festival.

Other notable events took place during the reporting period including the Blair Atholl horse trials on the 25th August and Braemar Day on the 3rd September with no significant incident at either event to report.

On Saturday 10th September 2016 the first Old Firm League derby in four years took place at Celtic Park in Glasgow. This has traditionally been a fixture that sees a rise in anti-social behaviour, alcohol misuse and violence which can extend beyond the streets and into the home. In light of that a detailed and comprehensive patrol plan was undertaken by the LPA to ensure persons watching the match in public houses could do so in a safe and enjoyable manner. Premises were visited prior to the match to ascertain intelligence around the fixture and officers were thereafter tasked to attend during and after the match and monitor for any signs of disorder. Extra patrols were undertaken around Perth after the fixture and the outlying towns and villages to ensure there was no disorder either locally or by supporters' buses stopping en route home. We were supported in this aspect by our Roads Policing colleagues and by the dedicated services of some of our Special Constables.

Looking forward planning for Operation Quest has commenced which will focus on a week long policing activity between Halloween and Bonfire Night. Inspector Kevin Chase has met with colleagues within the Scottish Fire and Rescue Services, Police Scotland Youth Volunteers, Community Wardens and Environmental Services. In addition with Operation After Dark approaching the Police Scotland Youth Volunteers will be deployed to provide crime prevention advice over the next reporting period.

The National Air Weapons Amnesty took place between 21st May and 12th June. Whilst the numbers of air weapons that were handed into Police Offices across the county were unavailable for the previous report I can confirm that 438 air weapons were handed over during the amnesty.

Whilst TITP has now finished the community policing mailbox for the event remains open and enquiries can be sent to titpcommunityliaison@scotland.pnn.police.uk.

T in the Park Figures

Group 1-5 Domestic incidents	Group	Crime Type	Last Year	This Year	% v's last year	Detection Rate
All groups Domestic incidents			1			0
Total Group 1-5 Crimes			10		100/	
Total Group 1-5 Crimes		All groups Domestic incidents	10	6	-40%	
Assault Severe Injury		Total Group 1-5 Crimes	466	499	+7 1%	
1		rotal Group i o Gillios	100	100	7.170	
1	1	Assault Severe Injury	1	1	0	0
1 Serious assault 6 1 -83.3% 0 0% 1 Cause injury by reckless conduct 0 1 +100% 0 0% 1 Total Group 1 Crimes 7 4 -42.9% 0 0% 2 Public indecency 0 1 +100% 1 100% 2 Sexual assault and Rape 1 1 0 0 0 0% 2 Sexual assault 2 1 -50% 0 0% 2 Total Group 2 Crimes 3 3 0 1 1 1 0 1 100% 3 Fraud 1 1 0 1 100% 1 100% 3 In building intent to steal 1 1 0 1 1 1 1 1 1 1		5.11			4000/	
1	1	Robbery	0	1	+100%	-
1 Cause injury by reckless conduct 0 1 +100% 0 0% 0% 0% 0% 0% 0%	1	Serious assault	6	1	-83.3%	
1		00.1000 0.000011				_
Total Group 1 Crimes	1	Cause injury by reckless conduct	0	1	+100%	-
2		Tatal Crave 4 Crimes	7	4	40.00/	
Public indecency	'	Total Group 1 Crimes	1	4	-42.9%	-
100% 2 Sexual assault and Rape 1 1 0 0 0 0 0 0 0 0	2	Public indecency	0	1	+100%	
Sexual assault 2		•				
2 Sexual assault 2 1 -50% 0 2 Total Group 2 Crimes 3 3 0 1 3 Fraud 1 1 0 1 3 In building intent to steal 1 1 0 1 3 In building intent to steal 1 1 0 1 3 Theft by finding/Reset 5 2 -60.0% 1 100% 3 Theft OLP 2 1 -50% 0 4 Theft oLP 2 1 -50% 0 4 Reckless Conduct 1 1 0 1 4 Reckless Conduct 1 1 0 1 4 Total Group 4 Crimes 3	2	Sexual assault and Rape	1	1	0	•
2	2	Savual assault	2	1	50%	
2		Sexual assault	2	'	-30 /0	•
3	2	Total Group 2 Crimes	3	3	0	
100% 3		·				33.3%
3	3	Fraud	1	1	0	1
Theft by finding/Reset 5 2 -60.0% 1 50% 50% 3 Theft OLP 2 1 -50% 0 0% 3 Theft inc TADA 142 94 -33.8% 3 3.2% 3.2% 3 Total Group 3 Crimes 151 99 -34.4% 6 6.1% 6.1% 4 Reckless Conduct 1 1 0 1 100% 4 Vandalism 2 2 2 0 0 0 0 0 4 Total Group 4 Crimes 3 3 3 0 1 100% 5 Bail Offences 1 1 0 1 100% 5 Attempt to Pervert 1 2 +100% 2 100% 5 Possession blade or point/Offensive weapon 5 Possess drugs 278 362 +30.2% 343 94.6% 5 Possess drugs intent to supply 2 16 +700% 16 100% 5 Resist officer/Obstruct 6 2 -66.7% 2	3	In huilding intent to steal	1	1	0	
3 Theft by finding/Reset 5 2 -60.0% 1 3 Theft OLP 2 1 -50% 0 3 Theft inc TADA 142 94 -33.8% 3 3 Total Group 3 Crimes 151 99 -34.4% 6 4 Reckless Conduct 1 1 0 1 4 Vandalism 2 2 0 0 4 Total Group 4 Crimes 3 3 0 1 4 Total Group 4 Crimes 3 3 0 1 5 Bail Offences 1 1 0 1 5 Bail Offences 1 1 0 1 5 Concerned in the supply 8 4 -50.0% 4 100% 5 Attempt to Pervert 1 2 +100% 2 5 Possession blade or point/Offensive weapon 6 1 -83.3% 1 1		in building intent to stear	•	· ·	· ·	•
3	3	Theft by finding/Reset	5	2	-60.0%	1
3		T. 6 0. D			=00 /	
3	3	I heft OLP	2	1	-50%	-
3	3	Theft inc TADA	142	94	-33.8%	
Reckless Conduct					20.070	-
4 Reckless Conduct 1 1 0 1 100% 4 Vandalism 2 2 0 0 0 4 Total Group 4 Crimes 3 3 0 1 33.3% 5 Bail Offences 1 1 0 1 100% 5 Concerned in the supply 8 4 -50.0% 4 100% 5 Attempt to Pervert 1 2 +100% 2 100% 5 Possession blade or point/Offensive weapon 6 1 -83.3% 1 100% 5 Possess drugs 278 362 +30.2% 343 94.6% 5 Possess drugs intent to supply 2 16 +700% 16 5 Resist officer/Obstruct 6 2 -66.7% 2	3	Total Group 3 Crimes	151	99	-34.4%	
100% 100% 100% 100% 100% 100% 100% 100% 100% 100% 100% 100% 100% 100% 100% 100% 100% 100% 100% 100% 100% 100% 100% 100% 100% 100% 100% 100% 100% 100% 100% 100% 100% 100% 100% 100% 100% 100% 100% 100% 100% 100% 100% 100% 100% 100% 100% 100% 100% 100% 100% 100% 100% 100% 100% 100% 100% 100% 100% 100% 100% 100% 100% 100% 100% 100% 100% 100% 100% 100% 100% 100% 100% 100% 100% 100% 100% 100% 100% 100% 100% 100% 100% 100% 100% 100% 100% 100% 100% 100% 100% 100% 100% 100% 100% 100% 100% 100% 100% 100% 100% 100% 100% 100% 100% 100% 100% 100% 100% 100% 100% 100% 100% 100% 100% 100% 100% 100% 100% 100% 100% 100% 100% 100% 100% 100% 100% 100% 100% 100% 100% 100% 100% 100% 100% 100% 100% 100% 100% 100% 100% 100% 100% 100% 100% 100% 100% 100% 100% 100% 100% 100% 100% 100% 100% 100% 100% 100% 100% 100% 100% 100% 100% 100% 100% 100% 100% 100% 100% 100% 100% 100% 100% 100% 100% 100% 100% 100% 100% 100% 100% 100% 100% 100% 100% 100% 100% 100% 100% 100% 100% 100% 100% 100% 100% 100% 100% 100% 100% 100% 100% 100% 100% 100% 100% 100% 100% 100% 100% 100% 100% 100% 100% 100% 100% 100% 100% 100% 100% 100% 100% 100% 100% 100% 100% 100% 100% 100% 100% 100% 100% 100% 100% 100% 100% 100% 100% 100% 100% 100% 100% 100% 100% 100% 100% 100% 100% 100% 100% 100% 100% 100% 100% 100% 100% 100% 100% 100% 100% 100% 100% 100% 100% 100% 100% 100% 100% 100% 100% 100% 100% 100% 100% 100% 100% 100% 100% 100% 100% 100% 100% 100% 100% 100% 100% 100% 100% 100% 100% 100% 100% 100%		Daaldaaa Candust	4	4	0	
4 Vandalism 2 2 0 0 0% 4 Total Group 4 Crimes 3 3 0 1 5 Bail Offences 1 1 0 1 5 Concerned in the supply 8 4 -50.0% 4 5 Attempt to Pervert 1 2 +100% 2 5 Possession blade or point/Offensive weapon 6 1 -83.3% 1 5 Possess drugs 278 362 +30.2% 343 94.6% 5 Possess drugs intent to supply 2 16 +700% 16 100% 100% 2 -66.7% 2	4	Reckless Conduct	1	1	U	=
Total Group 4 Crimes 3 3 0 1 33.3% 5	4	Vandalism	2	2	0	
Second Proces 1						0%
5 Bail Offences 1 1 0 1 100% 5 Concerned in the supply 8 4 -50.0% 4 100% 5 Attempt to Pervert 1 2 +100% 2 100% 5 Possession blade or point/Offensive weapon 6 1 -83.3% 1 100% 5 Possess drugs 278 362 + 30.2% 343 94.6% 5 Possess drugs intent to supply 2 16 +700% 16 100% 5 Resist officer/Obstruct 6 2 -66.7% 2	4	Total Group 4 Crimes	3	3	0	1
100% 5 Concerned in the supply 8 4 -50.0% 4 100% 5 Attempt to Pervert 1 2 +100% 2 100% 5 Possession blade or point/Offensive weapon 5 Possess drugs 278 362 +30.2% 343 94.6% 5 Possess drugs intent to supply 2 16 +700% 16 100% 5 Resist officer/Obstruct 6 2 -66.7% 2	-	Pail Offenses	1	1	0	33.3%
5 Concerned in the supply 8 4 -50.0% 4 5 Attempt to Pervert 1 2 +100% 2 5 Possession blade or point/Offensive weapon 6 1 -83.3% 1 5 Possess drugs 278 362 + 30.2% 343 94.6% 5 Possess drugs intent to supply 2 16 +700% 16 5 Resist officer/Obstruct 6 2 -66.7% 2		Dali Offerices	ı	'	U	100%
5 Attempt to Pervert 1 2 +100% 2 5 Possession blade or point/Offensive weapon 6 1 -83.3% 1 5 Possess drugs 278 362 + 30.2% 343 94.6% 5 Possess drugs intent to supply 2 16 +700% 16 5 Resist officer/Obstruct 6 2 -66.7% 2	5	Concerned in the supply	8	4	-50.0%	
5 Possession blade or point/Offensive weapon 6 1 -83.3% 1 5 Possess drugs 278 362 + 30.2% 343 94.6% 5 Possess drugs intent to supply 2 16 +700% 16 5 Resist officer/Obstruct 6 2 -66.7% 2						
5 Possession blade or point/Offensive weapon 6 1 -83.3% 1 5 Possess drugs 278 362 + 30.2% 343 94.6% 5 Possess drugs intent to supply 2 16 +700% 16 5 Resist officer/Obstruct 6 2 -66.7% 2	5	Attempt to Pervert	1	2	+100%	_
weapon 100% 5 Possess drugs 278 362 + 30.2% 343 94.6% 5 Possess drugs intent to supply 2 16 +700% 16 100% 5 Resist officer/Obstruct 6 2 -66.7% 2	5	Possession blade or point/Offensive	6	1	_83 3%	100%
5 Possess drugs 278 362 + 30.2% 343 5 Possess drugs intent to supply 2 16 +700% 16 5 Resist officer/Obstruct 6 2 -66.7% 2			3	'	-00.0 /0	100%
5 Possess drugs intent to supply 2 16 +700% 16 5 Resist officer/Obstruct 6 2 -66.7% 2	5		278	362	+ 30.2%	343
5 Resist officer/Obstruct 6 2 -66.7% 2						
5 Resist officer/Obstruct 6 2 -66.7% 2	5	Possess drugs intent to supply	2	16	+700%	
	5	Resist officer/Obstruct	6	2	-66 7%	100%
		1 toolot officer/ obditact	J	_	30.1 /0	100%

5	Supply drugs	0	2	+200%	2
					100%
5	Total Group 5 Crimes	302	390	+29.1%	371
					95.3%
6	Total Group 6 Crimes	58	35	-39.7%	25
	·				71.4%

Theft, Housebreaking and Scams

Theft, housebreakings and scams continue to be a divisional priority and as such officers are tasked on a daily basis with deterrence patrols based on the latest intelligence. It is encouraging to report that crimes of dishonesty are down by 11.8 % this year compared to last year and domestic housebreakings are also showing a significant reduction, down by 22.9% year on year.

Following prompt phone calls received from witnesses we can report on the following captures for the reporting period. On the 25th July following a call from a nearby resident a 42 year old male was traced nearby and was arrested for being in possession of stolen property from the Edinburgh Road Filling Station.

Another member of the public phoned Police when she saw a male within her garden in Balhousie Street, Perth. Following enquiries a 46 year old male has been reported to the Procurator Fiscal after being identified as being within the garden and also at another property in Unity Terrace both Perth.

Almondbank Filling station was subject to a theft by housebreaking in July. Following extensive countrywide enquiries a Glasgow based Romania national was arrested for this offence and a similar offence that occurred at Muthill filling station on the 19th June 2016, he pled guilty and was sentenced to imprisonment.

Purse and bag thefts showed a slight increase within Perth city centre and our Community Investigation Unit undertook extensive enquiries. Their diligent work led to a 48 year old female being identified and arrested for four thefts of bank cards and related frauds; she pled guilty and is currently serving a custodial sentence.

A 20 year old Glasgow based Romanian female was also identified for a number of purses thefts in Perth city centre and for similar thefts throughout the central belt of Scotland. She is currently the subject of a report to the Procurator Fiscal.

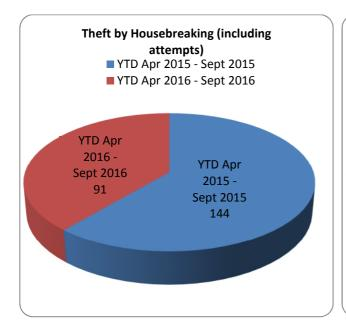
County based officers are continuing to focus on rural crimes and as a result of this there have been a number of arrests made. Officers in Blairgowrie arrested a 20 year old male and 27 year old male for theft by housebreaking in Alyth

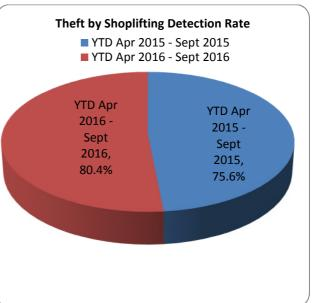
Operation Tigerclaw is D Division's response to a rural crime series in Perth and Kinross Local Policing Area and encompasses the prevention, intelligence and enforcement measures taken. It aims to identify and apprehend any persons involved in the theft of trailers, quad bikes and other agricultural equipment within Perth and Kinross, particularly the hot spot area of Kinross-shire. It has also been used to identify possible associates or places used for the purposes of disposal of said trailers or other Plant and report any such persons to the Procurator Fiscal as well as for any other subsequently identified crimes they may be responsible for including road traffic

offences and housebreakings. The theft of quad bikes and other agricultural equipment remains low. Whilst rural crimes remain low we are pleased that a male was arrested for the theft of 300 litres of diesel from a farm in Blairgowrie; in addition following a theft in Killiecrankie a male was arrested and is now serving a custodial sentence.

The Perth and Kinross Local Policing Area supported financially by Safer Communities, Perth and Kinross Council have purchased a supply of SelectaDNA Rural Forensic Marking Kits for selling to local residents at a reduced cost price. This product will be available from Perth Police Station and is an excellent tool to be used on agricultural vehicles and tools particularly in isolated areas to help protect against theft. Each kit marks approximately 50 items with a unique synthetic DNA and uses warning labels to warn criminals that a property is protected. For further information please contact Community Co-ordinator Amanda Nicolson

	Housebreaking and Theft by Shoplifting											
		5 year average	Apr 2015– Sept 2015	Apr 2016- Sept 2016	% Change from last year							
26	Theft by housebreaking (including attempts) detection rate	39.0%	38.2%	24.2%	-14.0%							
27	Theft by housebreaking (including attempts)	170.2	144	91	-36.8%							
28	Theft by shoplifting detection rate	82.3%	75.6%	80.4%	4.8%							
29	Theft by shoplifting	262.8	266	245	-7.9%							





Community Engagement

On the 3rd August the graduation ceremony of 20 Police Scotland Youth Volunteers for Perth and Kinross took place at the Salutation Hotel, Perth. These young people have passed a rigorous selection panel and training led by Constable Scott Robertson. The evening was well attended and received by parents. The Youth Volunteers have since been deployed to events across Perth and Kinross as well as assisting with community safety and crime prevention campaigns.

On the 14th September three officers based in Perth and Kinross received training in the Mentors In Violence Partnership a project sponsored by the Violence Reduction Unit and supported by the Scottish Government. The project is in partnership with Education and provides training to older Secondary School pupils to mentor and deliver educational inputs to younger pupils in schools. At present the framework is in place to deliver inputs at three High Schools in Perth supported by local Community Officers and trained staff.

Within the reporting period we have delivered a workshop to Syrian Refugees providing them with awareness of Police Scotland, a brief guide to Scots Law and keeping themselves safe. All multi agency groups involved have been nominated for a public service award.

In addition we have rolled out Third Party training to out to partners based at RASAC, Women's Aid and LGBTI to ensure that those who have been victims can report incidents to suitably trained staff within these vital services.

Community Officers have had warmly received inputs at various schools, youth groups and associations across the period covering knife crime, cyber safety which has been highlighted by our schools as an issue for their pupils. We continue to engage with our schools through our dedicated SPOCs and will continue to provide support and advice to them.

We have been successful in the application for sought after Choices For Life Funding. This fund is to be used to increase engagement within Secondary Schools across Perth and Kinross generating workshops for cybercrime, drugs, alcohol and smoking. A partnership approach has been developed including residents of Balnacraig School with the aim of delivering workshops within schools in the forthcoming year.

We are delighted to report that Perth and Kinross Community Watch received a national Scottish Communities Award for Strengthening Community Engagement and Resilience. A lot of hard work has gone into creating this community messaging service, which has fostered a real partnership approach and showcases the collaborative approach Perth and Kinross takes to community service delivery. Over 1000 people have signed up already and that number continues to rise.

Almond and Earn		Blairg	Blairgowrie and Glens			Carse of Gowrie			Highland			
	Re	Det	%	Rec	Det	%	Rec	Det	%	Re	Det	%
	С									С		
Groups 1-5	59	37	62.7%	138	64	46.4%	94	57	60.6%	129	37	28.7%
Overall Violent Crime	16	10	62.5%	27	20	74.1%	19	10	52.6%	21	13	61.9%
All Group 1	5	4	80.0%	4	4	100%	8	8	100%	-	-	-
Murder/Attempt Murder	-	-	-	-	-	-	-	-	-	-	-	-
Serious Assault	2	2	100%	3	3	100%	2	2	100%	-	-	-
Robbery	-	-	-	-	-	-	-	-	-	-	-	-
Common Assault	14	8	57.1%	24	17	70.8%	17	8	47.1%	21	13	61.9%
Knives/Offensive Weapons	-	-	-	1	1	100%	-	-	-	-	-	-
Drugs Supply/Production	-	-	-	3	2	66.7%	2	1	50.0%	-	-	-
All Group 2	8	3	37.5%	4	1	25.0%	16	16	100%	11	4	36.4%
Housebreaking	4	6	150%	2	-	0.0%	5	6	120%	5	-	0.0%
Shoplifting	7	6	85.7%	22	21	95.5%	4	1	25.0%	8	1	12.5%
	Ki	nross.	-shire	Per	th City (Centre	Per	th Cit	y North	Per	th City	South
	Re	Det	%	Rec	Det	%	Rec	Det	%	Re	Det	%
	С		, ,						, ,	С		, ,
Groups 1-5	90	32	35.6%	641	447	69.7%	327	181	55.4%	134	59	44.0%
Overall Violent Crime	15	13	86.7%	192	171	89.1%	74	63	85.1%	31	24	77.4%
All Group 1	1	1	100%	27	25	92.6%	5	6	120%	1	1	100%
Murder/Attempt Murder	_	_	_	2	2	100%	_	_	_	_	_	_
Serious Assault	_	_	_	20	18	90.0%	2	2	100%	1	1	100%
Robbery	1	1	100%	3	2	66.7%	1	1	100%	_	_	_
Common Assault	14	12	85.7%	167	145	86.8%	71	60	84.5%	30	23	76.7%
Knives/Offensive Weapons	_	_	-	8	8	100%	1	1	100%	1	1	100%
Drugs Supply/Production	_	_	_	25	15	60.0%	7	8	114.3%	2	2	100%
All Group 2	10	7	70.0%	29	22	75.9%	20	15	75.0%	8	6	75.0%
Housebreaking	11	2	18.2%	14	1	7.1%	13	2	15.4%	5	_	0.0%
Shoplifting	6	6	100%	129	113	87.6%	34	26	76.5%	17	10	58.8%
Griopintarig		Stratha		120	Strathea			Strath			Strath	
	Re	Det	%	Rec	Det	%	Rec	Det	%	Re	Det	%
	С	DCt	70	1100	DCt	70	1100	DCI	70	С	DCt	70
Groups 1-5	76	23	30.3%	122	63	51.6%	138	52	37.7%	65	32	49.2%
Overall Violent Crime	19	16	84.2%	31	22	71.0%	42	38	90.5%	19	13	68.4%
All Group 1	1	1	100.0	7	6	85.7%	8	6	75.0%	6	4	66.7%
Murder/Attempt Murder	_	_	-	-	-	-	_	_	-	_	_	-
Serious Assault	3	1	33.3%	5	5	100%	2	2	100%	1	1	100%
Robbery	_	-	-	-	-	-	2	2	100%	1	_	0.0%
Common Assault	22	19	86.4%	26	17	65.4%	38	34	89.5%	17	12	70.6%
Knives/Offensive Weapons	_	-	-	-	-	-	-	_	-	-	_	-
Drugs Supply/Production	6	6	100%	2	2	100%	1	1	100%	_	_	-
All Group 2	6	-	-	18	16	88.9%	15	14	93.3%	6	2	48.1%
Housebreaking	7	1	14.3%	6	-	0.0%	11	-	0.0%	4	3	75.0%

Contact Details

Divisional Commander - Chief Superintendent Paul Anderson

D Division HQ

West Bell Street, Dundee

Area Commander - Chief Inspector Maggie Pettigrew Perth & Kinross Local Policing Area (LPA) HQ Barrack Street, Perth